
ORGANIC DAIRY COST OF PRODUCTION PROJECT

Jen Miller NOFA-VT Farmer Services Program March 14, 2019



Farms in the study

2017 financial information collected from 34 farms

- 29 organic farms (used data from 28)
- 5 organic, 100% grass-fed farms

| VT Organic Dairy Participants (n = 28) | |
|--|-----------|
| Average # of Cows | 81.4 |
| Lbs Shipped Total | 1,294,173 |
| Lbs shipped/cow | 14,942 |
| Milk price | \$36.90 |

Farms in the study

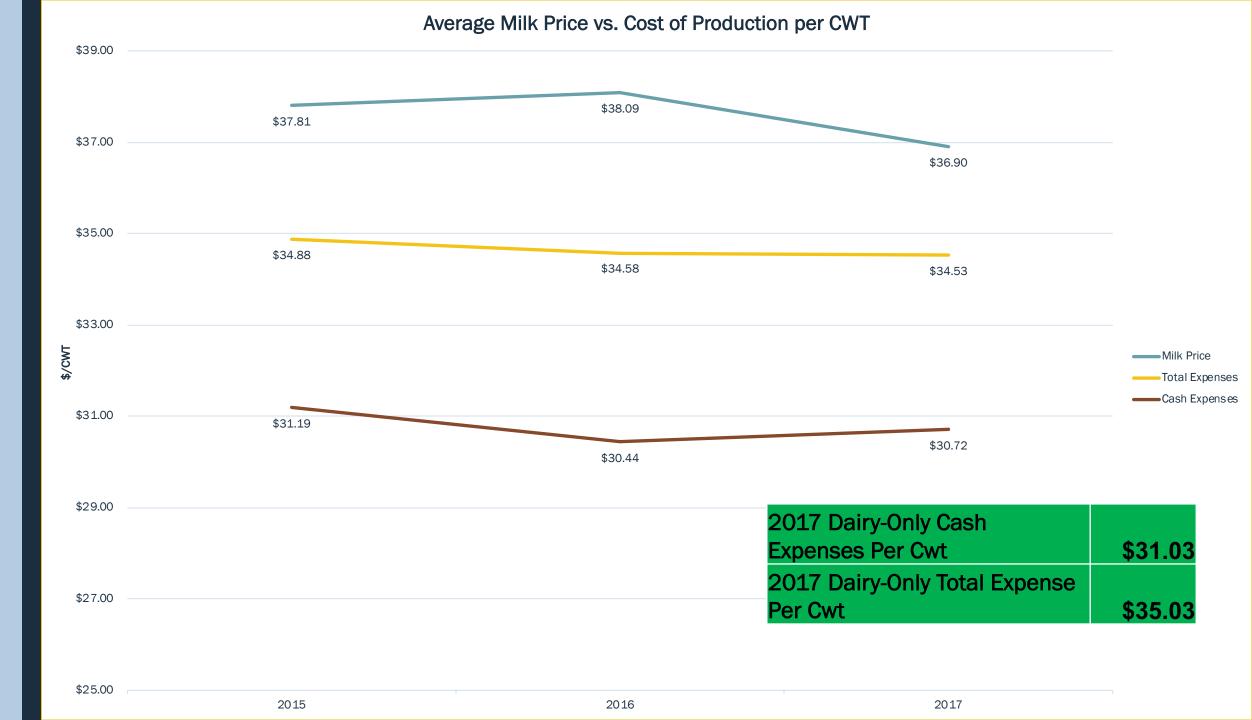
BY HERD SIZE

| Cow Group | Cost of Production Study | VOF Farms |
|-----------|--------------------------|-----------|
| 1 | 40 | 32 |
| 2 | 57 | 58 |
| 3 | 136 | 131 |
| Average | 78 | 74 |

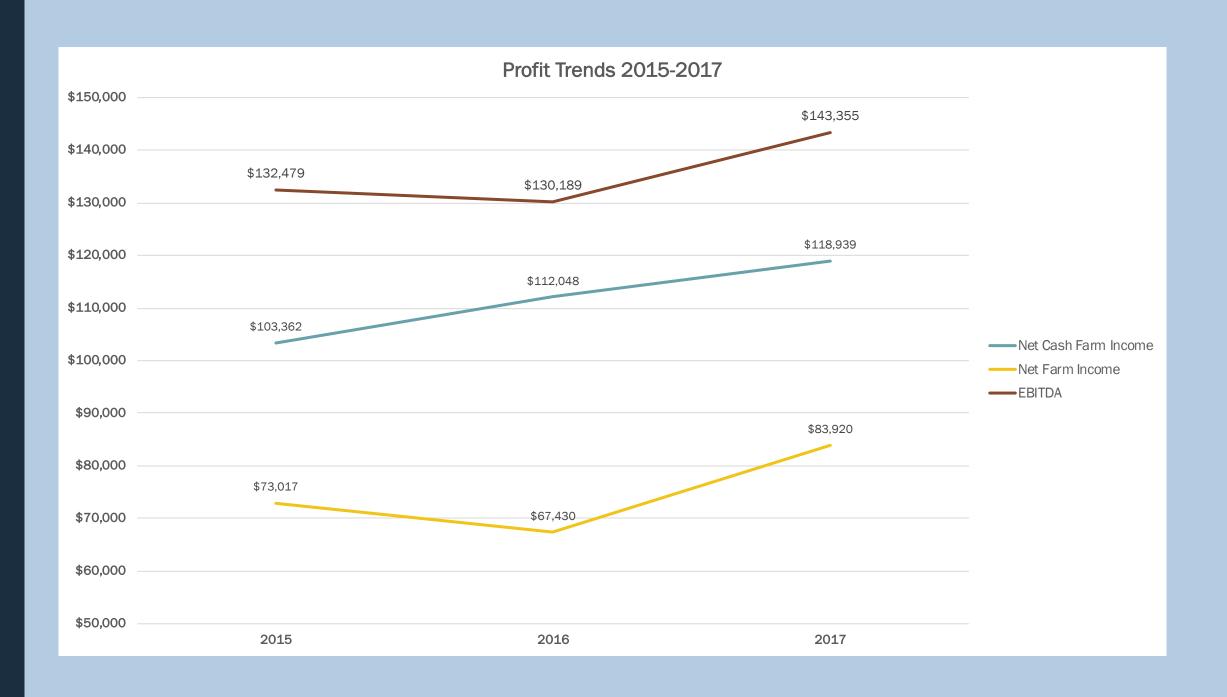
Farms in the study

BY MILK BUYER

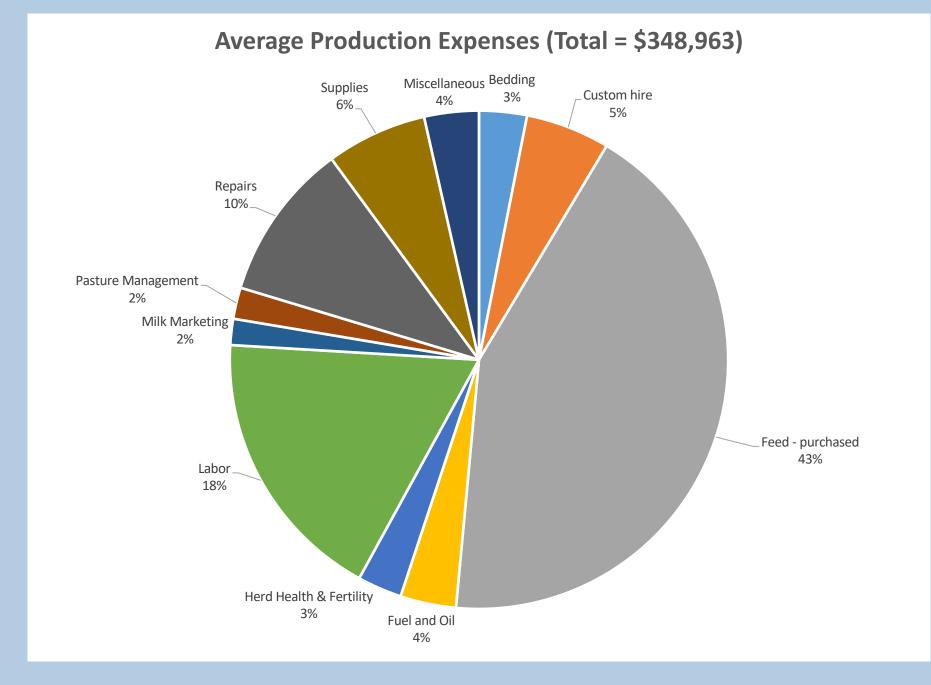
| Milk Buyer | Cost of Production Study | VOF Farms |
|------------|--------------------------|-----------|
| OV | 65% | 67% |
| Stonyfield | 15% | 11% |
| Horizon | 21% | 22% |



| By Profitability Group | Bottom Third | Middle Third | Top Third | All Farms |
|------------------------|--------------|--------------|-----------|-----------|
| | N=10 | N=9 | N=9 | N=28 |
| Average # of cows | 66.8 | 49.4 | 129.6 | 81.4 |
| Lbs shipped total | 946,543 | 713,462 | 2,261,140 | 1,294,173 |
| Lbs shipped/cow | 14,194 | 13,664 | 17,050 | 14,942 |
| Milk price | \$36.24 | \$37.10 | \$37.44 | \$36.90 |
| Cash Expenses/CWT | \$32.67 | \$29.86 | \$29.40 | \$30.72 |



| | 2015 | 2016 | 2017 |
|----------------------|----------|----------|----------|
| Debt/Cow | \$3,389 | \$3,337 | \$3,215 |
| Interest Expense/Cow | \$115 | \$115 | \$112 |
| Average Assets/Cow | \$17,246 | \$18,235 | \$17,549 |
| Average Equity/Cow | \$13,856 | \$14,898 | \$14,334 |
| Debt/Asset Ratio | 6.0% | 5.7% | 5.8% |



| By Profitability Group | Bottom Third | Middle Third | Top Third | All Farms |
|------------------------|--------------|--------------|-----------|-----------|
| | N=10 | N=9 | N=9 | N=28 |
| Average # of cows | 66.8 | 49.4 | 129.6 | 81.4 |
| Lbs shipped/cow | 14,194 | 13,664 | 17,050 | 14,942 |
| | | | | |
| Variable Expense/Cow | \$4,126 | \$3,515 | \$4,313 | \$3,990 |
| Fixed Expense/Cow | \$541 | \$572 | \$703 | \$603 |
| | | | | |
| Grain Purchased/Cow | \$1,503 | \$1,361 | \$1,810 | \$1,556 |
| Forage Purchased/Cow | \$169 | \$241 | \$52 | \$155 |
| | | | | |
| Paid Labor Expense/Cow | \$714 | \$231 | \$866 | \$608 |
| Paid Labor Expense/CWT | \$5.03 | \$1.58 | \$5.07 | \$3.93 |

Thank you!

To all the farmers who participated &

To our project supporters

- University of Vermont
- Stonyfield Farm
- Organic Valley/Cropp
- Whitewave/Horizon
- Vermont Agency of Agriculture
- Yankee Farm Credit
- NODPA
- Green Mountain Feeds

